

# Welcome

International Student Pre-departure Seminar Semester 2, 2023

# Acknowledgement of Country

The University of Queensland (UQ) acknowledges the Traditional Owners and their custodianship of the lands on which we meet.

We pay our respects to their Ancestors and their descendants, who continue cultural and spiritual connections to Country.

We recognise their valuable contributions to Australian and global society.

The Brisbane River pattern from A Guidance Through Time by Casey Coolwell and Kyra Mancktelow.





# Today's session – what to expect

- 1. Before you arrive
- 2. Planning your arrival
- 3. Settling in at UQ
- 4. UQ Life
- 5. Emotional journey of study abroad
- 6. Q&A





# Before you arrive - checklist

□ Accept your offer ■ Apply for a student visa ☐ Activate your UQ student account ☐ Visit the Starting at UQ website for enrolment instructions and key dates ☐ Enrol in your chosen courses □ Plan your finances ☐ Plan accommodation for your arrival ☐ Check for Overseas Student Health Cover (OSHC) policy ☐ Open a bank account. Some banks allow international students to open an account in the three months leading up to arrival. ☐ Book airport pick-up online (a minimum of three days in advance) □ Download helpful UQ apps

#### Starting at UQ

my.uq.edu.au/starting-at-uq



#### **Overseas Student Health Cover**

future-students.uq.edu.au/international/health-insurance

#### **Department of Home Affairs**

<u>immi.homeaffairs.gov.au/visas/getting-a-visa/visa-finder/study</u>



☐ Plan what to pack



# Responding to your offer

Request a change – selecting this option will allow you to submit a request such as a request to change your program preference, preferred intake (deferral), or request an English package offer.

- Before Enrolment International Admissions
- After Enrolment Student Progression / Faculty



# Semester 2, 2023 – Study Mode

- All students commencing an on-campus program in Semester 2, 2023 will need to travel to Australia.
- The only exception to this will be programs specifically designed for online delivery that do not require a student visa.
- However, if Semester 2, 2023 is your final semester of study and it is not practical for you to return to campus, we will work with you to support offshore study where possible.
- If you would like to discuss the options available to you, please contact your faculty.



# Important dates

14 July 2023

Last date to request program change/s through my Si-net

17-21 July 2023

**Welcome and Orientation Week (Welcome & Induction)** 

**21July 2023** 

Due date to enrol for international students

24 July 2023

**Semester 2 classes commence** 

**4 August 2023** 

Last date for addition/alteration of enrolment Due date for payment of fees and charges

31 August 2023

Census date (last date to drop courses or cancel enrolment without financial liability)

28 October 2023

Semester 2 classes end

4-18 November 2023

Semester 2 examination period

**18 November 2023** 

Semester 2 ends

UQ Academic Calendar: uq.edu.au/events/calendar view.php?category id=16



# Starting at UQ website

Plan

Choose your courses and start planning your timetable.

2 Enrol This is the process of registering the courses you intend to study for a semester. You will use the mySI-net system to enrol.

3 Student finances

Use the online tools to calculate your fees automatically, and find out about scholarships and prizes.

4 Prepare for semester

Collect your student ID, buy textbooks, connect to wifi and learn about IT systems. To get started visit my.uq.edu.au/starting-at-uq



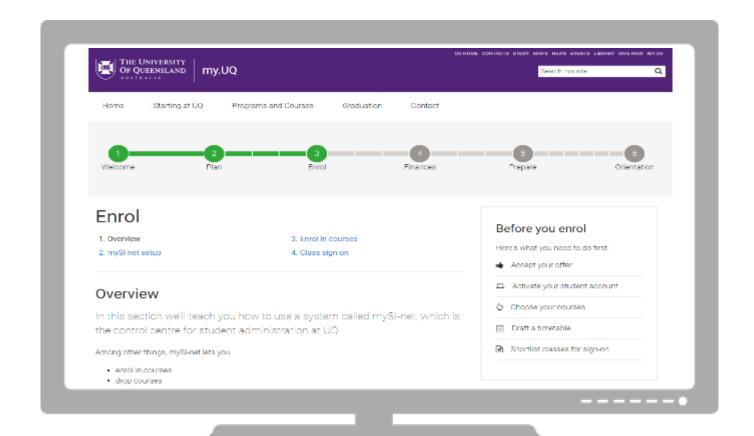


# Enrolling in your courses

#### UQ Sign-In

Haven't activated your UQ account?
Shortly after you received your
Confirmation of Enrolment (CoE), you
should have been sent an email with
a UQ account activation link. Click
the activation link and follow the
steps.

If you experience any difficulty activating your UQ Sign-In, or forget your password, contact Information Technology Services on +61 7 3365 6000 or email help@its.uq.edu.au.



my.uq.edu.au/starting-at-uq/enrol

# Support before a student commences

A range of workshops and Q & A sessions to assist students prepare for their studies at The University of Queensland (online sessions)





#### **Preparing to start at UQ**

International Student pre-departure
A Students Guide to Enrolling and
Timetabling\*

Finding Accommodation in Brisbane Getting Started - Your First Weeks at UQ (Compulsory for all International Students)

Get excited for your life at UQ And More



### Plan your accommodation

# The UQ Accommodation Service can assist you with:

- Advice on accommodation options:
- Approved Off-Campus Providers
- UQ Residential Colleges
- Private Rentals
- UQ Rentals database
- Short stay accommodation (two weeks on arrival) is available.



#### **On Campus**

There are 12 on-campus residences across St Lucia (11) and Gatton (1) campuses

- Kev Carmody House St Lucia
- UQ Residential Colleges St Lucia
- Halls of Residence Gatton
- UQ Houses St Lucia and Gatton
- Some are co-educational and others are single gender
- On-site learning support
- Social engagement programs, including games, events and activities

#### **Off Campus**

What can you expect from an Off-Campus Provider:

- All residents in the accommodation are students only
- Flexible room options, all fully furnished
- Rooms can be pre-booked
- Social engagement programs, including games, events and activities
- All electricity, water and internet costs are included in the weekly rent



# Private rental options

- Lower cost option
- Rent will be based on the location, size, inclusions and amenities
- May be furnished or unfurnished
- May be managed by a private owner or real-estate agent
- You can rent a whole house/apartment or just a room
- Always inspect property before paying money or signing a lease agreement
- Book one to two weeks short term accommodation when you arrive so you have time to inspect properties
- UQ Accommodation maintains the UQ Rentals database





## Airport reception

The University of Queensland will arrange transportation from the Brisbane Domestic or International Airports for new UQ international students. Our drivers will meet you at the airport and deliver you safely to your destination.

Please book 3 days in advance





## Plan your finances

#### **Initial costs**

- Temporary accommodation on arrival
- Bond money (4 week's rent)
- Rent in advance (2 week's rent)
- Connection fees to utilities (electricity and gas) and phone
- Furniture

#### **Ongoing costs**

- Rent
- Utilities
- Phone and internet
- Essential books and equipment
- Food, transport and recreation





### Overseas Student Health Cover

Overseas Student Health Cover (OSHC) helps you cover the cost of medical treatment while studying in Australia.

UQ's preferred OSHC provider is Allianz Global Assistance: allianzassistancehealth.com.au/en/student-visa-oshc/

Allianz Global Assistance OSHC essential package covers:

- 24-hour emergency assistance and medical advice
- partial coverage of medical services provided by doctors (GP Services)
- partial coverage of medical services such as pathology and radiology
- some prescription medicines
- emergency ambulance services.



#### Allianz MyHealth App\*

- Easy access to your OSHC policy documents
- Submit a medical claim
- Check the status of your claims
- Access emergency services numbers





#### Allianz Care Mental Wellbeing App^

- At your own pace mental fitness training
- ✓ Learn skills to get through the tough times
- Includes up to two hours of coaching support from licensed psychologists and counsellors





## Allianz Care Telehealth - powered by Doctors on Demand\*\*

- See a doctor without leaving home
- 24/7 video and phone consults from your phone, tablet, or laptop
- Qualified Australian based doctors
- Repeat prescriptions and select medications can be delivered to home





## Allianz Care Safety Services - powered by Sonder#

- On demand safety and wellbeing services
- ✓ Network of professionals available 24/7
- Assess any situation and offer solutions and support
- ✓ Assistance over the phone, via chat or in-person







### What to pack

- Important documents (printout of your electronic visa, valid passport, transcripts)
- Essential medication and prescription
- Bank account details from home country, and new bank account details for

#### **Australia**

Prescription for glasses or contact lenses

#### **TIPS**

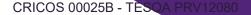
- ✓ Leave a photocopy of your passport at home with your family
- ✓ Pack the most important items in your carry-on (cabin) luggage
- ✓ Be sure to observe Australia's quarantine laws and be aware of what you can and cannot bring to Australia





# Requirements upon entry to Australia

- Hold a valid visa (COE and OSHC information)
- Your address in Brisbane/ Gatton
- Vaccination certificates if required by your airline





#### When you arrive

☐ Contact your family members

Purchase an Australian SIM card

Secure permanent accommodation

Request your student ID Card

Apply for your OSHC health cover card

Download the My Health OSHC Assistant App

Open a bank account (if not already opened)

Attend the Getting Started and Safety in Australia information sessions (compulsory)

Attend Orientation Week

Attend Market Day and join a UQ club or society

☐ Jump Start Academic Preparation Program (JSAPP)

**Orientation Week** 

orientation.uq.edu.au



**Public transport** 

translink.com.au



Student workshops

uq.edu.au/student-services/upcoming-workshop



## Support available to students on and off campus

- International Supervision Program (U18)
- Counselling & Wellbeing
- Learning & Study Support
- Diversity, Disability & Inclusion
- Employability (Careers)
- Library & IT Support
- Multi-faith Chaplaincy
- Student Central Building 42 St Lucia

#### **International Student Support:**

- Specialised team to support international students
- Transition to living in Brisbane and Australia
- Understanding university processes
- Financial, welfare and health issues
- Bringing your family
- Workshops and appointments
- Make an appointment with a Student Adviser at Student Central





# Compulsory information sessions

#### **Getting Started**



Meet a Student Adviser

Learn how to enrol, register and change classes

Find out how to get your ID card

Learn more information on university facilities, student discounts on public transportation orientation.uq.edu.au/event/getting-started

## Safety in Australia



Personal safety in Australia Surviving Australian beaches Animals to be aware of orientation.uq.edu.au/event/getting-started

# Program Welcome and Information



Attend your specific program's welcome and information session during Orientation Week (O-Week)

Receive a detailed overview of your program

Hear from teaching staff and current students

Login to 'Starting at UQ' for your programs session details



### Other information sessions

## Jump Start Academic Preparation Program (JSAPP)

- A four-day program held in a friendly and supportive environment to help you make the transition to a new educational institution, and a new cultural setting.
- uq.edu.au/student-services/jsapp

# English for Academic Communication (EAC)

- An eight week, part-time course to assist with your English language skills.
- Apply at https://uqcollege.uq.edu.au/study-options/english-courses/eac

# Preparing for Success at University

- key skills needed for academic writing at university. You will get the opportunity to develop a critical approach to writing, get feedback, and engage with other student writers.
- https://www.uq.edu.au/student-services/upcoming-workshops



### Other information sessions

## Finding

Accommodation in Brisbane



- Secure accommodation if you haven't already
- Learn about the types of accommodation available, things to consider when looking for accommodation, steps to apply for rentals, your rights and responsibilities as a tenant, what to do when moving in and out of accommodation, and steps for a successful share house experience

# OSHC and the Australian Medical System

- · How to access medical help and doctors in Australia
- What to do when you get sick
- How to use Overseas Student Health Cover (OSHC)
- · orientation.uq.edu.au



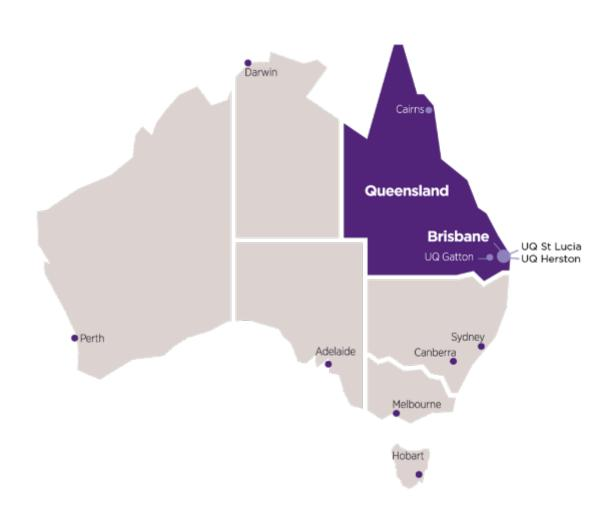
Other workshops



- Australian culture
- Assignment and study skills
- Exam preparation
- · Wellbeing and living
- Careers and employability



# Where we are





3 campuses



40+
teaching and research sites



6 faculties



8 research institutes



#### Brisbane

Find out all you need to know about living in Brisbane:

- sport and recreation
- food
- arts and entertainment
- nature and wildlife
- student testimonials
- places to visit.





## **UQ** Campuses



**St Lucia** 

#### Herston



#### **Gatton**





#### UQLife – Make new friends

UQ Mates program, social activities and events

Head to <u>orientation.uq.edu.au/</u> for all of your orientation event information including three weeks of live music, dance, food, fun and information – Great Court, starts 13 Feb!

Join UQLIFE on Instagram: @uqlife and facebook: @uqlife to keep up to date with what's happening on campus

Check out UQ Mentoring to find peer, social, industry mentoring programs my.uq.edu.au/mentoring

Sign up to O' to 4 Mentoring to meet new friends and learn from other students mentoring.app.uq.edu.au/p/p10/about





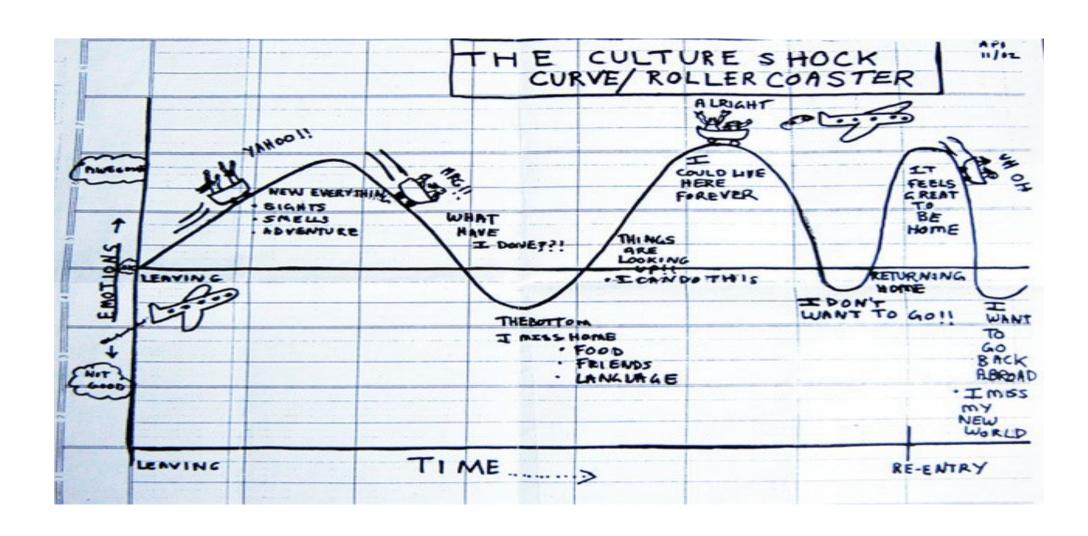
# Working while studying

International students can work up to 48 hours per fortnight form 1 July 2023

**Working on a Student Visa workshop:** 

- Working rights of your student visa
- How to obtain a Tax File Number (TFN)
- Where to look for student-friendly jobs
- Income tax on your earnings/savings







# Wellbeing Support Options Available



#### **Wellbeing Courses:**

- · Art for Wellbeing,
- Freedom From your Cage
- Sharper Minds

#### **E-Mental Health Support**

- Uni Wellbeing
- YoLo



#### Here's what students have to look forward to at UQ!

#### #uqlife

https://www.youtube.com/watch?v=Luj4TGldlkw



# Key contacts

Offers and commencing study:

**UQ International Admissions** 

T +61 (7) 3365 7941 E applicationstatus@uq.edu.au

Accommodation, disability and international student support:

St Lucia

T: +61 (7) 3365 1704

E: student.services@uq.edu.au

Gatton

T: +61 (7) 3365 1704

E: student.services@uq.edu.au

Herston

T: +61 (7) 3365 1704

E: student.services@uq.edu.au

# Thank you for attending













linkedin.com/school/universityof-queensland